8K H & HJ Function - Key Instructions

[†]The visual indicator feature is available on the H function only.



H Function description

Latch operated by:

- · inside knob
- outside key except when blocked by the push button
- · emergency key

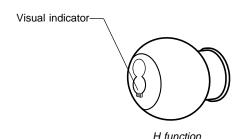
Key is blocked and visual indicator[†] is extended by:

inside push button

Key block and push button released by:

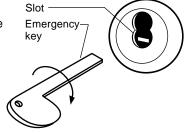
- · inside knob
- · closing the door

Outside knob is always locked



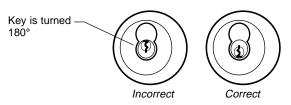
To use the emergency key

- 1. Remove the core and throw member.
- 2. Insert the blade of the emergency key into the slot.
- 3. Turn the key and retract the latch.



BEST is a trademark of dormakaba USA Inc. @2021 All rights reserved

If you cannot remove the operating key



- 1. Push the inside button.
- 2. Make sure the key is in the correct position.
- 3. Remove the key.

T56070_B

8KH&HJ Function - Key Instructions

dormakaba Group

H Function description

Latch operated by:

- · inside knob
- outside key except when blocked by the push button
- · emergency key

Key is blocked and visual indicator[†] is extended by:

inside push button

Key block and push button released by:

- · inside knob
- · closing the door

Outside knob is always locked

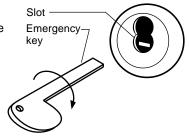
[†]The visual indicator feature is available on the H function only.

Visual indicator

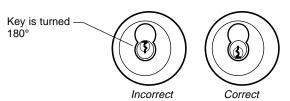
H function

To use the emergency key

- 1. Remove the core and throw member.
- 2. Insert the blade of the emergency key into the slot.
- 3. Turn the key and retract the latch.



If you cannot remove the operating key



- 1. Push the inside button.
- 2. Make sure the key is in the correct position.
- 3. Remove the key.